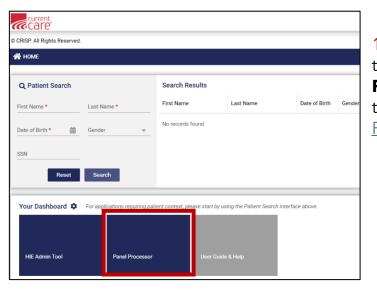


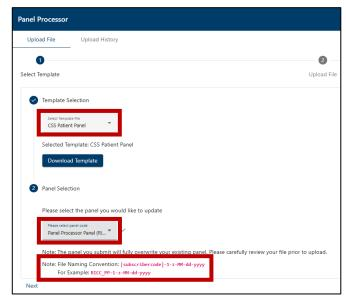


Quick Tips - Panel Processor

Here are quick tips for CurrentCare Panel Processor. Learn more at: **CurrentCareRI.org/Panel-Management**



1a) Select the Panel Processor tile in the Portal




2a) Select the **Template File**

2b) Select the Panel Name

2c) File **must** be in .CSV format and named as:

subscribercode-1-z-MM-dd-yyyy





3) The highlighted blue values **must** be included in your patient panel. Verify all cells in these columns are complete (not blank) to ensure successful upload.

4) '**Upload History'** shows one row for each file upload attempt, including date and time of attempted upload, source code, file name, number of rows in the file, and file status.